

 Phone
 : +91.20.61356135 / 67022000

 Fax
 : +91.20.67022100 / 67022200

 E-mail
 : pune@suzlon.com

 URL
 : www.suzlon.com

2<sup>nd</sup> November 2023.

National Stock Exchange of India Limited, "Exchange Plaza", Bandra-Kurla Complex, Bandra (East), <u>Mumbai-400051.</u> **BSE Limited,** P.J. Towers, Dalal Street, <u>Mumbai-400001.</u>

Dear Sirs,

#### Sub.: Suzlon announces Q2 FY24 Results.

In continuation to our letter of even date, enclosed please find the copy of the presentation in the subject matter, which is also available on the website of the Company (<u>www.suzlon.com</u>).

This is for your information as also for the information of your members and the public at large.

Thanking you,

Yours faithfully, For Suzlon Energy Limited

Geetanjali S.Vaidya, Company Secretary.

Encl.: As above.



# Suzion Energy Limited Investor Presentation Q2, FY24

Thursday, 2<sup>nd</sup> November 2023





## **Disclaimer**

This presentation and the accompanying slides (the "Presentation"), which have been prepared by Suzlon Energy Limited (the "Company"), have been prepared solely for information purposes and DOES not constitute any offer, recommendation or invitation to purchase or subscribe for any securities, and shall not form the basis of or be relied on in connection with any contract or binding commitment whatsoever. The Presentation is not intended to form the basis of any investment decision by a prospective investor. No offering of securities of the Company will be made except by means of a statutory offering document containing detailed information about the Company.

This Presentation has been prepared by the Company based on information and data which the Company considers reliable, but the Company makes no representation or warranty, express or implied, whatsoever, and no reliance shall be placed on, the truth, accuracy, reliability or fairness of the contents of this Presentation. This Presentation may not be all inclusive and may not contain all of the information that you may consider material. Any liability in respect of the contents of, or any omission from, this Presentation is expressly excluded. In particular, but without prejudice to the generality of the foregoing, no representation or warranty whatsoever is given in relation to the reasonableness or achievability of any projections contained in the Presentation or in relation to the bases and assumptions underlying such projections and you must satisfy yourself in relation to the reasonableness, achievability and accuracy thereof.

Certain matters discussed in this Presentation may contain statements regarding the Company's market opportunity and business prospects that are individually and collectively forward-looking statements. Such forward-looking statements are not guarantees of future performance and are subject to known and unknown risks, uncertainties and assumptions that are difficult to predict. These risks and uncertainties include, but are not limited to, the performance of the Indian economy and of the economies of various international markets, the performance of the wind power industry in India and world-wide, the Company's ability to successfully implement its strategy, the Company's future levels of growth and expansion, technological implementation, changes and advancements, changes in revenue, income or cash flows, the Company's market preferences and its exposure to market risks, as well as other risks. The Company's actual results, levels of activity, performance or achievements could differ materially and adversely from results expressed in or implied by this Presentation. The Company assumes no obligation to update any forward-looking information contained in this Presentation. Any forward-looking statements and projections made by third parties included in this Presentation are not adopted by the Company and the Company is not responsible for such third party statements and projections.

No responsibility or liability is accepted for any loss or damage howsoever arising that you may suffer as a result of this Presentation and any and all responsibility and liability is expressly disclaimed by the Management, the Shareholders and the Company or any of them or any of their respective directors, officers, affiliates, employees, advisers or agents.

No offering of the Company's securities will be registered under the U.S. Securities Act of 1933, as amended (the "Securities Act"). Accordingly, unless an exemption from registration under the Securities Act is available, the Company's securities may not be offered, sold, resold, delivered or distributed, directly or indirectly, into the United States or to, or for the account or benefit of, any U.S. Person (as defined in regulation S under the Securities Act).

The distribution of this document in certain jurisdictions may be restricted by law and persons into whose possession this presentation comes should inform themselves about and observe any such restrictions. Any failure to comply with these restrictions may constitute a violation of the laws of such jurisdiction.



# INDUSTRY OUTLOOK

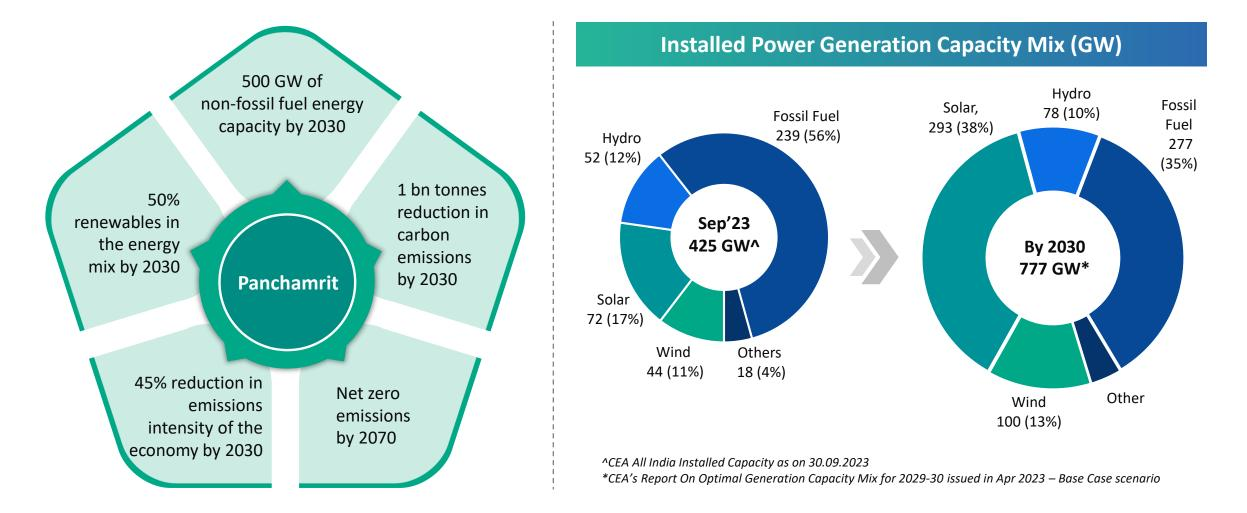
# SUZLON STRENGTHS

FINANCIAL PERFORMANCE

Suvarda Wind Farm, Gujarat, India



## **Renewable Energy growth to be driven by Wind & Solar**



#### Share of renewable in the overall power capacity mix to substantially increase by 2030 with both Wind & Solar co-existing

4



# **Favorable market conditions for Indian Wind Industry**

#### Strong Domestic Demand Outlook

#### 4<sup>th</sup>

Largest Wind Market in the world

#### **100 GW** Installed Wind Energy by 2030

**~13 GW** Wind Pipeline as on Jun'23

#### **94 GW** Wind Infrastructure by 2027

#### 26+ GW

Installations in next 5 years through policy corrections

#### 10 GW

Exclusive Wind Tenders per annum till 2030

#### Source: GWEC-India-Outlook-Aug-2023

#### **Key Demand Drivers**

- 1. Onshore wind potential: 695 GW (120m HH) and 1,164 GW (150m HH)
- 2. Discontinuation of E-reverse bidding
- 3. Wind bids with state specific sub-bids and pooling\* of tariff
- 4. RPO trajectory: 24.61% (FY23) to 43.33% (FY30) with wind-specific RPO
- 5. ISTS charges waiver for 25 yrs. for RE projects COD till 30<sup>th</sup> June 2025^
- 6. Lower Renewable LCOE resulting in strong C&I growth
- 7. GH2 Mission targets 5 MMT p.a. requiring RE of 125 GW by 2030
- 8. Repowering potential estimated by NIWE: ~25.4 GW
- 9. Offshore potential: India's first offshore tender expected by Dec'23
- 10. Potential as export hub for wind components for global markets

\*policy for determination of uniform RE tariff announced on 25<sup>th</sup> Oct'23 ^thereafter gradual reduction (refer link below) of waiver by 25% each year till Jun'28 https://powermin.gov.in/sites/default/files/uploads/Orders/B.4.3.pdf



# INDUSTRY OUTLOOK

# SUZLON STRENGTHS

FINANCIAL PERFORMANCE

Suvarda Wind Farm, Gujarat, India



# **Suzion Strengths**

**~20.3 GW\*** Global installed Wind Energy Capacity



**~32%** Cumulative Market Share in India



**6,000+** Global Workforce

Own WTG Technology & in-house R&D Well established product portfolio

As on 30<sup>th</sup> Sept 2023

\*Includes installed capacity of 14.3 GW in India



# **Suzion's Strengths in Indian Wind Energy Market**





# Key clientele among marquee customers globally



And many more customers.....



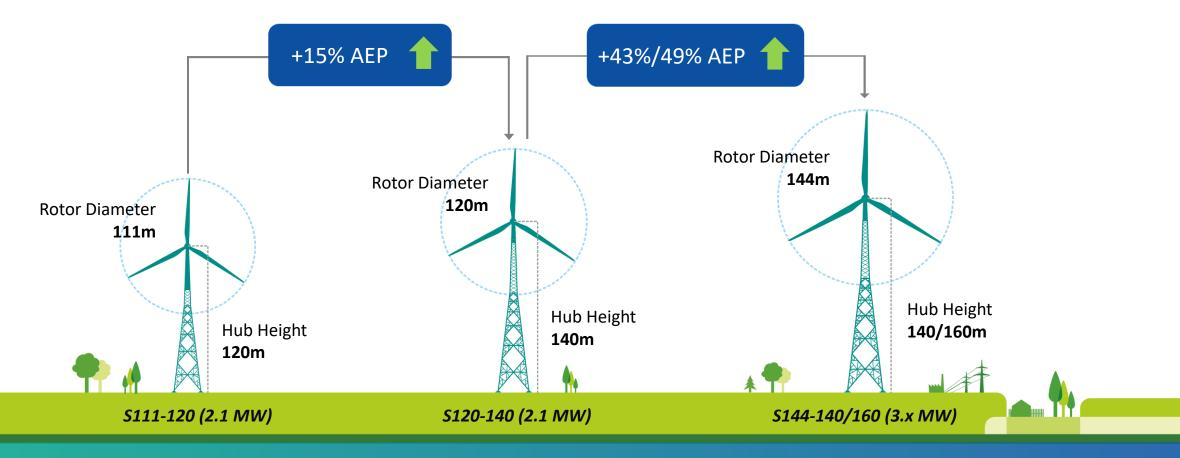
# **Geographically diversified manufacturing base**



\*Map not to scale. All data, information and map are provided "as is" without warranty or any representation of accuracy or completeness **Note:** <sup>1</sup> SEL has a ramp up/ramp down capacity. Capacity of 3,150 MW is for 2.1 MW WTGs. With 3+ MW WTGs, capacity can be ramped up to 4,500 MW in phased manner



# **Product Optimized for Higher Energy Output**



**Consistent Reduction of Levelised Cost of Energy (LCoE)** 



# **S144: New Product Update**

#### Major Updates:

- Encouraging prototype performance
- Requisite certifications in place
- Enthusiastic customer response as reflected in the order inflow
- Supply started in line with commercialization plans







# **Overview of India OMS capabilities**

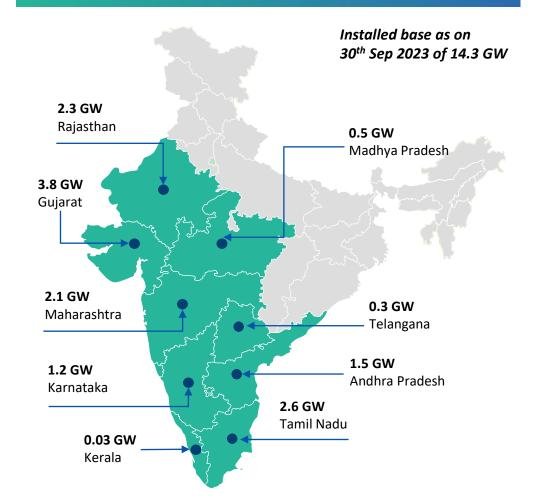


#### ~32% share of all India installed wind capacity

#### Impact of clean energy:

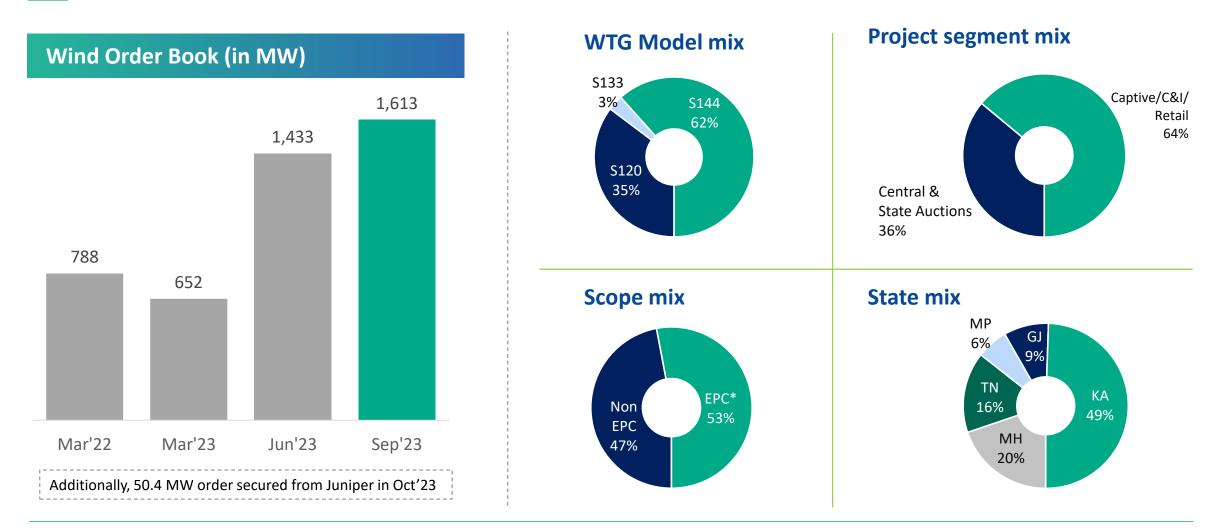
- Over 3.06 Bn trees absorbing CO2 p.a.
- Over 9.32 Mn households powered p.a.
- Over 36.81 MT of CO2 emissions prevented p.a.







# Wind Order Book



#### Healthy order book provides revenue visibility



### **Management Profile**



**Tulsi Tanti** Founder, Late Chairman and Managing Director



**Vinod Tanti** Chairman and Managing Director



**Girish Tanti** Vice Chairman



JP Chalasani Group CEO



Himanshu Mody Group CFO



Ishwar C Mangal CEO Global OMS



Venkat Subramaniam CEO, SEForge



Bernhard Telgmann CTO



Rajendra Mehta Group CHRO

Professional senior management team backing the rich experience of the Board ESOPs granted to eligible employees in order to retain, attract and reward talent



## **Awards and Recognition FY24**



#### **GWEC**

Felicitated our Founder and late CMD, Shri Tulsi Tanti as a key contributor to 1 TW of global wind energy installations



### The Times Group

Best Construction and Infrastructure Brands - Renewable Energy Suppliers



#### **IWTMA**

Honouring Shri Tulsi Tanti for contribution to Indian Wind Industry



#### IRIM

Nacelle Cover Unit, Daman, won Silver Medal in the India Green Manufacturing Challenge 2023



#### IRIM

Rotor Blade Unit, Dhule won Silver Medal in the India Green Manufacturing Challenge 2023



# INDUSTRY

# **STRENGTHS**

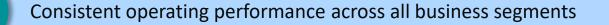
# **FINANCIAL** PERFORMANCE

Suzlon Wind Farm, Welturi, Maharashtra

W. W. Want



# **Highlights of the Performance**





Higher EBITDA on YoY basis on back of healthier margins

PAT (before FX, exceptional items) for H1FY24 of Rs 237 crores v/s H1FY23 of Rs 29 crores (YoY growth ~8x)



Net cash position of Rs ~599 crores as on Sep'23 vis-à-vis Net debt of Rs ~1,180 crores as on Mar'23



Substantial reduction in quarterly net finance costs by ~61% on YoY basis

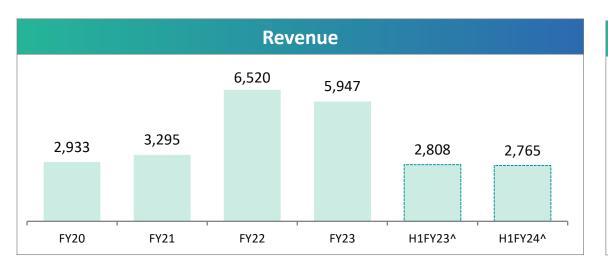


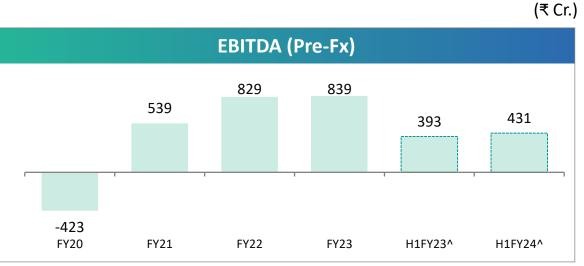
CRISIL upgraded Suzion Energy Limited ratings by two notches to 'BBB+' with a Positive Outlook

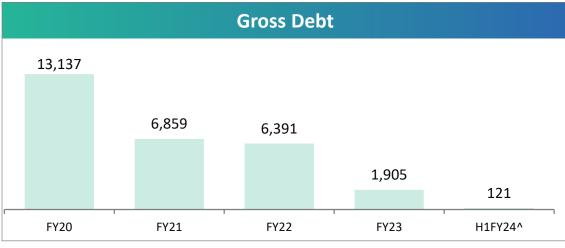
Stronger balance sheet and consistent performance positions the Company to meaningfully participate in ongoing energy transition

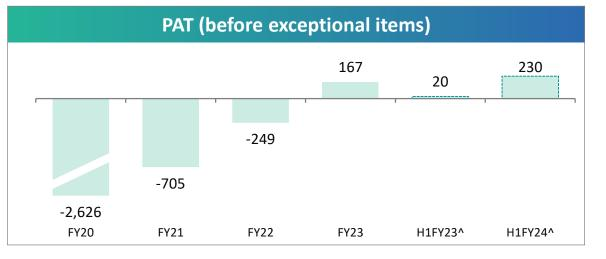


# Transformation...







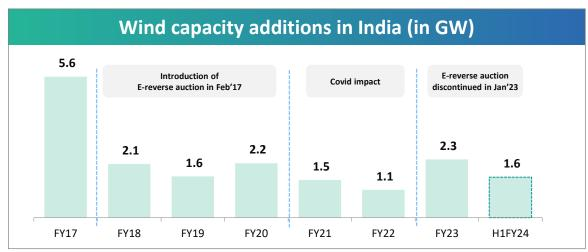


Note: Consolidated numbers used | ^H1FY23 and H1FY24 numbers are unaudited

#### Substantial improvement in financial parameters



# WTG Division – Key Performance Indicators



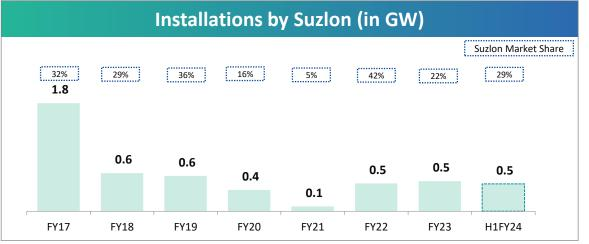
Source: Directory Indian Wind Power, 2022 (CECL)

#### Key reasons for lower capacity additions in past

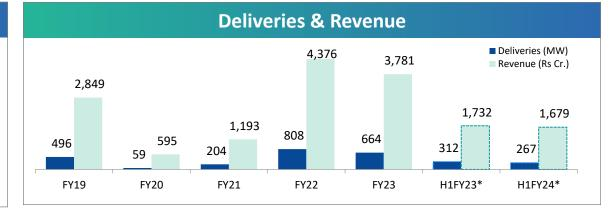
- 1. GOI's shift from FIT regime to e-reverse auction system of awarding projects
- 2. Unrealistic tariffs discovered leading to unviable & unexecuted projects
- 3. Covid impact
- 4. Debt restructuring issues of Suzlon during FY21 and consequent restrictions

\*H1FY23 & H1FY24 numbers are unaudited

Note: The revenue numbers are derived from statutory segment reporting



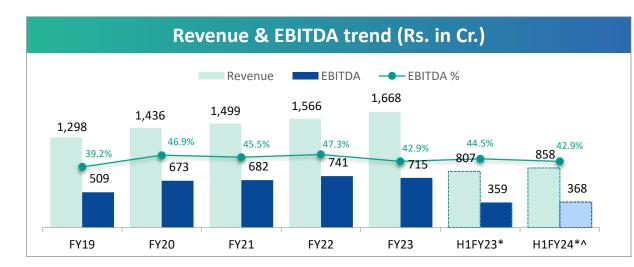
Suzlon has an installed base of 14.3 GW out of total wind installed base of 44.2 GW in India – a cumulative market share of ~32%



WTG Division well poised to capture the opportunity in wind sector



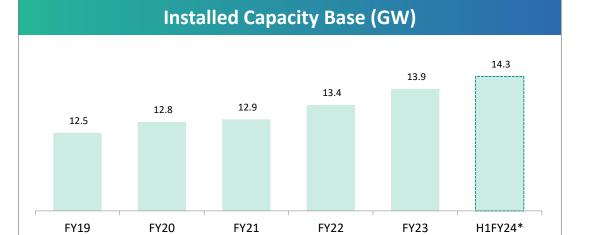
# **OMS India Division<sup>1</sup> - Key Performance Indicators**




#### **Key Strengths**

- 1. Over 2 decades of best-in-class OMS practice
- 2. High double-digit margins and stable cashflows
- 3. Strong customer base

- 4. Diversified supplier and vendor network
- 5. Highly experienced management team
- 6. Legacy positioning and sizeable presence in all eight windy states



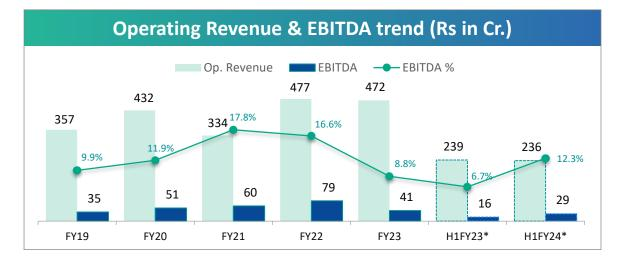


\*H1FY23 & H1FY24 numbers are unaudited | ^ represents normalized EBITDA without the impact of one-time costs of Rs 42 Cr on account of cyclone Biparjoy in Gujarat Note 1: The above numbers are for OMS India division only derived from statutory segment reporting. These numbers exclude the overseas OMS business

#### OMS India Division is a stable and resilient business model



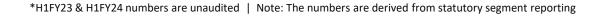
# **Foundry & Forging Division – Key Performance Indicators**

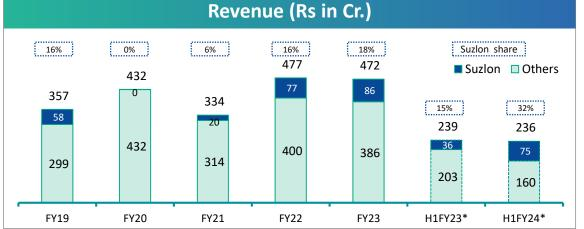


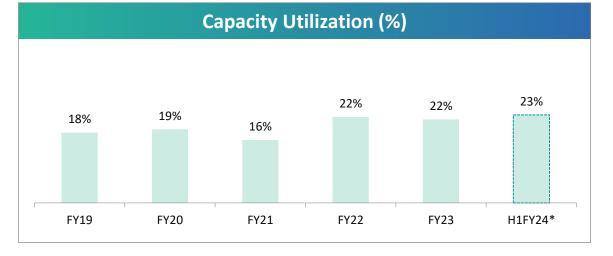
#### **Key Strengths**

- Independently operating business with low breakeven levels
- 2. Annual manufacturing capacity of 122,000 MT
- 3. Favorable wind power market conditions

- 4. Availability of skilled manpower & working capital
- 5. Robust & lean manufacturing systems
- Lower level of capacity utilization provides headroom for growth







#### Foundry & Forging Division well poised to capture the market opportunity from increasing demand for wind power



# **Consolidated Income Statement**

(₹ Cr.)

Particulars	Q2 FY24	Q1 FY24	Q2 FY23	H1 FY24	H1 FY23	FY23
	Unaudited	Unaudited	Unaudited	Unaudited	Unaudited	Audited
Net Volumes (MW)	132	135	162	267	312	664
Net Revenue	1,417	1,348	1,430	2,765	2,808	5,947
Contribution	546	506	511	1,052	947	1,965
Contribution Margin	38.5%	37.5%	35.7%	38.1%	33.7%	33.0%
Employee Expenses	183	161	153	344	295	609
Other Expenses (net)	139	138	149	277	258	517
EBITDA (Pre FX)	224	207	208	431	393	839
EBITDA Margin (Pre FX)	15.8%	15.4%	14.5%	15.6%	14.0%	14.1%
Depreciation	51	55	63	106	122	260
Net Finance Cost	36	51	92	88	240	401
Taxes	0	-	(42)	0	2	4
Net Profit/(Loss) (Pre Fx and Ex. Items)	136	101	95	237	29	174
Exchange Loss / (Gain)	-1	8	38	7	9	7
Exceptional Loss / (Gain)	35	(8)	_	27	(2,469)	(2,721)
Net Profit After Tax	102	101	56	203	2,489	2,887



# **Consolidated Balance Sheet**

(₹ Cr.)

Deutieuleus	Sep-23	Mar-23	Mar-22	
Particulars	Unaudited	Audited	Audited	
Equity & Liabilities				
Net Worth	3,409	1,099	(3,526)	
Non-controlling interests	-	-	(36)	
Borrowings (non-current and current)	121	1,905	6,391	
Non-current Liabilities	199	206	210	
Current Liabilities	2,204	2,313	3,436	
Total equity and liabilities	5,931	5,523	6,475	
Assets				
Non-current Assets	966	988	1,295	
Inventories	1,944	1,827	2,208	
Trade Receivables	1,487	1,170	1,377	
Other current assets	815	813	1,000	
Cash and cash equivalents	719	725	595	
Total assets	5,931	5,523	6,475	
Net Debt	(599)	1,180	5,796	



## Glossary

- 1. AEP Annual Energy Production
- 2. BOP Balance of Plant
- 3. BESS Battery Energy Storage System
- 4. C&I Commercial and Industrial
- 5. CEA Central Electricity Authority
- 6. COD Commercial Operations Date
- 7. EBITDA Earnings before Interest, Tax, Depreciation and Amortizations
- 8. Gol Government of India
- 9. GH2 Green Hydrogen
- 10. GW Gigawatt
- 11. GWEC Global Wind Energy Council
- 12. HH Hub Height
- 13. IRIM International Research Institute for Manufacturing
- 14. ISTS Inter-State Transmission System
- 15. IWTMA Indian Wind Turbine Manufacturers Association
- 16. KPI Key Performance Indicators

- 17. LCoE Levelized Cost of Energy
- 18. MNRE Ministry of New And Renewable Energy
- 19. MT Metric Ton
- 20. MW Megawatt
- 21. NIWE National Institute of Wind Energy
- 22. OEM Original Equipment Manufacturer
- 23. OMS Operations and Maintenance Services
- 24. PLF Plant Load Factor
- 25. PSA Power Sale Agreement
- 26. RE Renewable Energy
- 27. RGO -- Renewable Generation Obligation
- 28. RPO Renewable Purchase Obligation
- 29. RTC Round The Clock
- 30. SCoD Scheduled Commissioning Date
- 31. WTG Wind Turbine Generator
- 32. Y-o-Y Year on Year



# References

https://www.seci.co.in/

https://cea.nic.in/

https://mnre.gov.in/

https://niwe.res.in/

https://powermin.gov.in/

https://www.mercomindia.com/

http://www.cercind.gov.in/

https://gwec.net/globalwindreport2023/

https://gwec.net/india-wind-energy-market-outlook-2023-2027-report/

https://www.crisil.com/en/home/sectors-we-cover/energy.html



# **Thank You!**

Email contact for queries: investorrelations@suzlon.com